

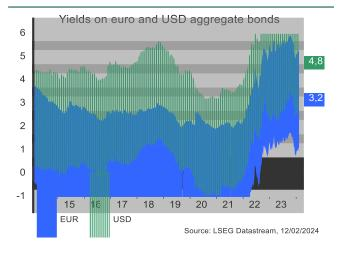
Summary

- 1. Central banks are not in a rush to cut rates given the absence of material economic slowdown. As inflation drops, real policy rates have increased and are becoming too restrictive. Central banks will therefore cut rates to engineer a soft landing for the economy. Recent stronger-than-expected data will delay the rate-cutting cycle in the US. We now anticipate the Fed to cut rates by 100bps this year (150bps previously), starting in June (May previously). We continue to think that the ECB will cut rates by 75bps this year, from June.
- 2. The short-term correction in government bonds may not be over yet: bond yields have started to adjust to central bankers' pushback against early rate cuts, and have moved higher. Tactical investors should not exclude the possibility of modestly higher long-term bond yields in the next few weeks or months. Hence, we prefer short term durations. Strategically, considering the 1-year expected returns, we maintain a Positive stance on US government bonds and a Neutral view on German government bonds. Our 12-month targets for 10-year yields are 4% in the US and 2.25% in Germany.
- 3. AT1 financial bonds are back in fashion: investors have shifted focus, with UBS's AT1 oversubscribed issue, marking a notable event, given what happened a year ago. With an average yield of 7.8% and cheap valuations compared to high yield corporate bonds, AT1s remain attractive on average, but are very risky, not suitable for all investors, and require careful credit analysis especially if the issuer has an exposure to the commercial real estate sector.
- **4. Opportunities in Fixed Income:** we are Positive on US Treasuries, US inflation-linked bonds, US Agency Mortgage-Backed Securities, UK gilts, as well as European and US investment grade corporate bonds with a short duration. We are also Positive on Emerging Market bonds in hard and local currency.

Contents

Central Banks	2
Bond yields	3
Theme in focus: AT1 financial bonds are	
back in fashion	4
Recommendations & Data	5
Returns and Team	6
Disclaimer	7

RISING BOND YIELDS SINCE THE START OF THE YEAR GIVE INVESTORS A SECOND CHANCE TO LOCK IN HIGHER YIELDS



Edouard Desbonnets

Senior Investment Advisor, Fixed Income BNP Paribas Wealth Management



Drafting completed on 15 February



Central banks

Second soughts

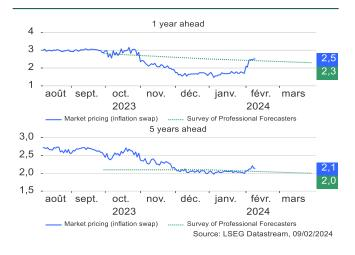
European Central Bank (ECB)

Too early: while policymakers feel some satisfaction with the decline in inflation, they are not yet ready to cut rates. Prudence dominates, given the possible short-term flare up of inflation, as the Red Sea crisis could trigger supply chains disruptions, and services inflation remains sticky.

Encouraging: the ECB's latest Survey of Professional Forecasters points to a gradual decline in wage growth looking ahead and shows that long-term inflation is well anchored at 2%.

Our view: we doubt the ECB will deliver the 120bps that markets expect. We continue to anticipate 75bps of rate cut this year, with the first one in June, as policymakers wants to be reassured about the evolution of salaries and corporate profits, and those data are due after the April's policy meeting. Hence, we see the deposit rate of 3,25% by year-end. We foresee another 75bps of rate cuts in 2025, resulting in a policy rate of 2.5% at the end of the rate-cutting cycle.

MARKETS HAVE BEEN PRICING A SLIGHT RISE IN INFLATION, BUT INFLATION REMAINED WELL ANCHORED



US Federal Reserve (Fed)

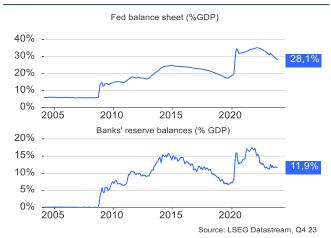
Not so fast: at the December meeting, the Fed led markets to believe that rate cuts were imminent. But it has called for patience at the January meeting.

Data dependency: the Fed seeks greater confidence in the path of inflation before starting the rate-cutting cycle. There is no need for better data, just more data.

Real Fed funds matter: the Fed projected Fed funds rate at 2.2% in 2024 and 1.4% in 2025. Currently, real Fed funds are much higher (2.6%).

Our view: recent stronger-than-expected data (wages, January inflation) shall not derail the broad macro narrative (inflation to return to target, and job market to weaken) but will delay the rate-cutting cycle and invite policymakers to be more prudent. Hence, we now expect the Fed to start cutting rates in June (May previously) and we see 100bps of rate cuts this year (150bps previously). We expect the Fed to slow the reduction of its balance sheet from April.

FED BALANCE SHEET STILL LARGE BUT RESERVES ARE NOT FAR FROM OPTIMAL LEVEL (10-11% OF GDP)



Investment Conclusion

Central banks are not in a rush to cut rates given the absence of material economic slowdown. As inflation drops, real policy rates have increased and are becoming too restrictive. Central banks will therefore cut rates to engineer a soft landing for the economy. Recent stronger-than-expected data will delay the rate-cutting cycle in the US. We now anticipate the Fed to cut rates by 100bps this year (150bps previously), starting in June (May previously). We continue to think that the ECB will cut rates by 75bps this year, from June.



Bond yields

Long-term rates at cycle highs

Rollercoaster: long-term bond yields have fluctuated a lot in the past few months. Falling inflation data and renewed concerns about US regional banks have pushed bond yields. However; central banks pushing back early rate cuts and the resilience of the US job market have pushed bond yields higher.

How might long-term bond yields evolve this year?

In Q1: long-term bond yields could grind modestly higher, alongside the reversal of the previous flight to quality move that was triggered by concerns on US regional banking system, macroeconomic data exceeding estimates and risk of bond supply.

In Q2-Q3: long-term bond yields could drop as central banks engage in the rate cutting cycle.

In Q4: rate volatility should increase ahead of the US election due to uncertainty about fiscal expansion and inflation, leading to a higher term premium and modestly higher long-term bond yields.

10-YEAR RATES			
5 UK UK UK UK UK Source: LSEG Datastream, 09/02/2024			

	Maturity (years)	12/02 2024	3-month target	12- month target
USA	Policy rate	5.50	5.50	4
	2	4.48	4.25	3.50
	5	4.13	4.25	3.75
	10	4.17	4.25	4
	30	4.37	4.50	4.25
Germany	Policy rate	4	4	3.25
	2	2.70	2.50	2.25
	5	2.31	2.50	2.25
	10	2.37	2.50	2.25
	30	2.56	2.80	2.60
UK	Policy rate	5.25	5.25	4.25
	2	4.55	4.50	3.60
	5	4.06	4.20	3.65
	10	4.06	4	3.65
	30	4.59	4.30	4
Source: Refinitiv Datastream, BNP Paribas WM				

Investment Conclusion

Tactical investors should not exclude the possibility of modestly higher long-term bond yields in the next few weeks or months. Hence, we prefer short term durations. Strategically, considering the 1-year expected returns, we maintain a Positive stance on US government bonds and a Neutral view on German government bonds.



Theme in Focus

AT1 financial bonds are back in fashion

Investors have definitely turned the page: a number of issuers have issued AT1 debt over the past few months, but it was the issue of UBS on 7 February that made some noise in the fixed income community. Firstly because it was oversubscribed 8 times (the USD 3.5bn offering attracted USD 36bn in demand) and secondly because of history. Remember that a year ago, the Swiss authorities took a very controversial decision to write off CHF 16bn of credit Suisse AT1s without a full depreciation of Credit Suisse shares. This triggered a loss of confidence in the market and the asset class fell 16% in a few days.

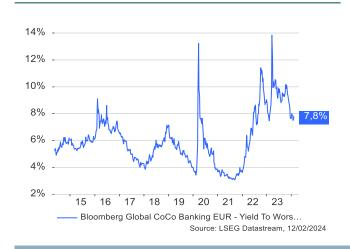
But what are AT1s? They are subordinated, perpetual bonds issued by European banks that can be called at the issuer's discretion 5 years after the issue date? AT1s offer high returns as investors are exposed to 3 types of risk. i)extension risk, if the issuer does not call the bond at the call date; ii)risk of non-payment of the coupon: iii)risk of loss of nominal value (partial or total) or conversion into ordinary shares if the bank has an urgent need of capital.

loss of confidence in March 2023, but has since recovered. BNP Paribas SA was the first European bank to test the market with a dollar-denominated AT1 in June 2023, just 3 months after the collapse of Credit Suisse. The AT1 market regained value and closed 2023 with a performance of +3.5%. This positive momentum has continued into this year, with a performance of +1.2% as of 9 February, while EUR high yield corporate bonds are up 0.6% and EUR investment grade- corporate bonds are down 0.9%.

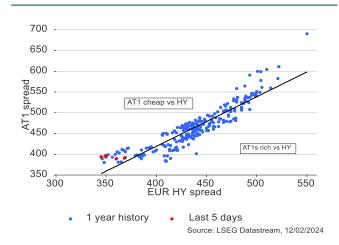
The recovery: the AT1 market suffered a significant

Attractive: on average, European banks have strong fundamentals and credit metrics could improve when the central bank begins the rate-cutting cycle. Therefore, the likelihood of converting the bond into equity is less likely. AT1s offer an average yield of 7.8% and a duration of 3.4 years. Although they are currently relatively expensive compared to their historical levels (spread at 391bps), they remain cheap relative to high yield bonds. Nevertheless, AT1 bonds are very risky, not suitable for all investors, and require a thorough credit analysis especially if the issuer has an exposure to the commercial real estate sector.

THE AVERAGE YIELD ON AT1S IS HIGH



AT1S TRADE RELATIVELY CHEAP VERSUS EUR HIGH YIELD BONDS



Investment Conclusion

AT1 financial bonds are back in vogue. Investors have shifted focus, with UBS's AT1 oversubscribed issue, marking a notable event, given what happened a year ago. With an average yield of 7.8% and cheap valuations compared to high yield corporate bonds, AT1s remain attractive on average, but are very risky, not suitable for all investors, and require careful credit analysis especially if the issuer has an exposure to the commercial real estate sector.



Our Investment Recommendations

Asset class	Zone	Our opinion	
	Germany	=	Neutral on German sovereign bonds.
Government bonds	Peripheral countries	=	Neutral on peripheral debt (Portugal, Italy, Spain, Greece).
	United States	+	Positive on US government bonds and US TIPS.
Corporate bonds Investment Grade	Eurozone United States	+	 Eurozone: Positive opinion. We prefer a shorter duration than the benchmark (5 years). US: Positive opinion. We prefer a duration less than 10 years. Positive on convertible bonds in the eurozone.
Corporate bonds High Yield	Eurozone and United States	=	Neutral on HY bonds.Positive on <i>fallen angels</i> and <i>rising stars</i>.
Emerging bonds	In hard currency	+	Positive on EM hard currency bonds (sovereign and corporate).
	In local currency	+	Positive on local currency government bonds.

Market Data

	10-year rate (%)	Spread (bp)	Spread change 1 month (bp)	
United States	4,17			
Germany	2,37			
France	2,87	50	-3	
Italy	3,92	155	-3	
Spain	3,33	96	2	
Portugal	3,08	72	-2	
Greece	3,41	104	-7	
12/02/2024 Source: Refinitiv Datastream				

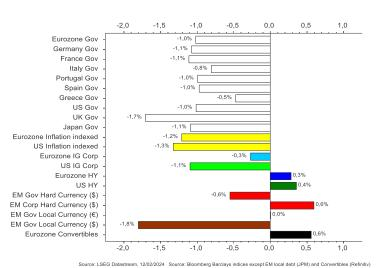
	Yield (%)	Spread (bp)	Spread change 1 month (bp)
Global	3,76	42	-1
Corporate bonds IG EUR	3,82	130	-10
Corporate bonds IG USD	5,31	96	-1
Corporate bonds HY EUR	7,90	360	-6
Corporate bonds HY USD	7,74	318	-20
Emerging government bonds in hard currency	7,93	363	-10
Emerging corporate bonds in hard currency	6,88	251	-29
Emerging government bonds in local currency	6,19	206	2
	- 0		12/02/2024

12/02/2024 Source: Refinitiv Datastream, Bloomberg



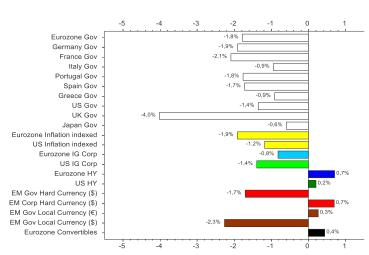
Returns

OVER ONE MONTH



EM = Emerging Markets

SINCE 01/01/2024



Source: LSEG Datastream, 12/02/2024 Source: Bloomberg Barclays indices except EM local debt (JPM) and Convertibles (Refinitiv)

THE INVESTMENT STRATEGY TEAM



FRANCE

Edmund SHING

Global Chief Investment Officer

Jean-Roland DESSARD

Chief Investment Advisor

Isabelle ENOS

Investment Advisor

ITALY

Luca IANDIMARINO

Chief Investment Advisor

BELGIUM

Philippe GIJSELS

Chief Investment Advisor

Alain GERARD

Senior Investment Advisor, Equities

Xavier TIMMERMANS

Senior Investment Strategist, PRB

GERMANY

Stephan KEMPER

Chief Investment Strategist Stefan MALY

LUXEMBOURG

Guy ERTZ

Chief Investment Advisor

Edouard DESBONNETS

Senior Investment Advisor, Fixed Income

ASIA

Prashant BHAYANI

Chief Investment Officer, Asia

Grace TAM

Chief Investment Advisor, Asia



CONNECT WITH US



wealthmanagement.bnpparibas

DISCLAIMER

This marketing document is communicated by the Wealth Management Métier of BNP Paribas, a French Société Anonyme, Head Office 16 boulevard des Italiens, 75009 Paris, France, registered under number 662 042 449 RCS Paris, registered in France as a bank with the French Autorité de Contrôle Prudentiel et de résolution (ACPR) and regulated by the French Autorité des Marchés Financiers (AMF). As marketing material, it has not been prepared in accordance with legal and regulatory requirements aimed at ensuring the independence of investment research and is not subject to any prohibition on dealing ahead of its dissemination. It has not been submitted to the AMF or any other market authority.

This document is confidential and intended solely for the use of BNP Paribas SA, BNP Paribas Wealth Management SA or their affiliates ("BNP Paribas") and the persons to whom this document has been delivered. It may not be distributed, published, reproduced or disclosed by any recipient to any other person, nor may it be quoted or referred to in any document, without the prior consent of BNP Paribas.

This document is provided solely for information and shall not constitute an offer or solicitation in any state or jurisdiction in which such an offer or solicitation is not authorized, or to any person to whom it is unlawful to make such offer, solicitation or sale. It is not, and under no circumstances is it to be construed as, a prospectus.

Although the information provided herein may have been obtained from published or unpublished sources considered to be reliable and while all reasonable care has been taken in the preparation of this document, BNP Paribas does not make any representation or warranty, express or implied, as to its accuracy or completeness and does not accept responsibility for any inaccuracy, error or omission. BNP Paribas gives no warranty, guarantee or representation as to the expected or projected success, profitability, return, performance, result, effect, consequence or benefit (either legal, regulatory, tax, financial, accounting or otherwise) of any product or transaction. Investors should not place undue reliance on any theoretical historical information regarding such theoretical historical performance. This document may contain or refer to past performance; past performance is no guarantee for future performance.

The information contained in this document has been drafted without prior knowledge of your personal circumstances, including your financial position, risk profile and investment objectives.

Prior to entering into a transaction each investor should fully understand the financial risks, including any market risk associated with the issuer, the merits and the suitability of investing in any product and consult with his or her own legal, tax, financial and accounting advisors before making his or her investment. Investors should be in a position to fully understand the features of the transaction and, in the absence of any provision to the contrary, be financially able to bear a loss of their investment and willing to accept such risk. Investors should always keep in mind that the value of investments and any income from them may go down as well as up and that past performance should not be seen as an indication of future performance. Any investment in a product described herein is subject to the prior reading and understanding of the legal documentation concerning the product, and in particular the one which describes in details the rights and obligations of investors as well as the risks inherent to an investment in the product. Save as otherwise expressly agreed in writing, BNP Paribas is not acting as financial adviser or fiduciary of the investor in any transaction. The information, opinions and projections expressed herein reflect the opinion of their author at the time of writing; they are not to be relied upon as authoritative or taken in substitution for the exercise of judgment by anyone, and are subject to change without notice. Neither BNP Paribas nor any BNP Paribas Group entity accepts any liability whatsoever for any consequences that may arise from the use of information, opinions or projections contained herein.

As distributor of the products described herein, BNP Paribas may receive distribution fees on which you can obtain more information upon specific request. BNP Paribas, their employees or administrators may hold positions in these products or have dealings with their issuers.

By accepting this document, you agree to be bound by the foregoing limitations.

© BNP Paribas (2024). All rights reserved.

Pictures from Getty Images.

